



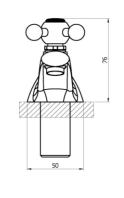


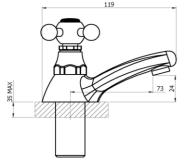


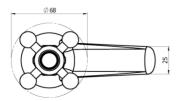
MERCIA TRADITIONAL 922088 - BATH TAP PAIR











Fea	ture	es d	Šŧ I	В€	en	etii	tS



L	#
Low Pressure	Inlet Tail





Specification						
Finish	Ch	Chrome				
Body	Bra	Brass				
Fittings	Ме	Metal backnut & washer				
Connection	3/4"	3/4" BSP threaded tail				
Min dynamic pressure 0.1						
Max dyn	namic p	ressure		6		
Max static pressure 1						
Max water temperature 85°0						
Flow rates						
Pressure	0.1	0.5	1	3		
L/min	10.3	29.1	41.9	75.2		

Specification

All Pressures are in Bar.

Dimensions supplied are nominal and subject to tolerance.

Inclusion of aerator (if supplied) or restrictors (sold separately unless stated) will affect flow rate result.

Performance details are based on trials under test conditions and for guidance only.

The Company reserves the right to change product specification without prior notice.

_				•		-			
	$\boldsymbol{\cap}$	77	п	л	ca	ТΤ		n	r
9	<u> </u>		41		6	14	L U		r



Tested at 0.2 bar

COMAP UK Ltd. Unit C6, William Way, Moss Ind Est, St Helens Rd, Leigh. Lancashire. WN7 3PT www.comaptaps.co.uk

